

# Preventing Healthcare Associated Pneumonia (HAP) Initiative

A.Bialachowski SJHH IPAC Manager April 7, 2016

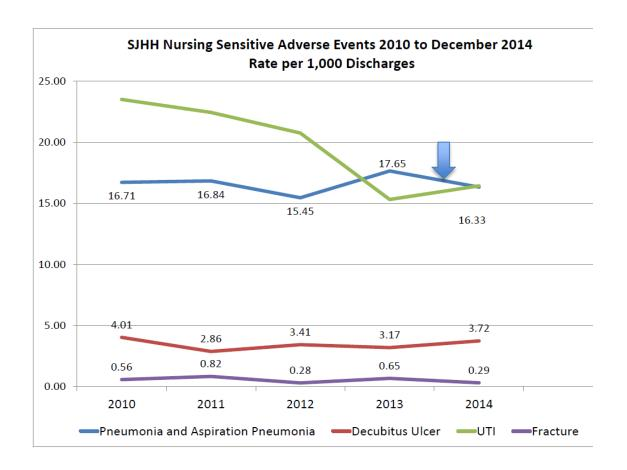


#### Issue

The SJHH nurse sensitive data from the Canadian Hospital Reporting Project (CHRP) was elevated (CHRP) in several categories

Catheter Associated Urinary Tract Infections (CAUTI)
Healthcare Associated Pneumonias (HAP)








## Project

- Interdisciplinary team formed
- Literature review
- Scope defined- Oral Care
- Select Products and Ensure Ease of Access





PREVENTING HAP 5

## **Project**

- Engage & Educate Nursing staff
- Execute- Intervention Toolkit developed
- Evaluate- Regularly assess performance measures and unintended consequences



PREVENTING HAP 6

## Why oral care to prevent HAP?

#### Germs in the Mouth

- Dental plaques provides a microhabitat
- Replicates 5xin 24hrs

## **Aspirated**

45% of healthy adults micro-aspirate in their sleep

#### **Weak Host**

- poor cough
- Immunocompromised
- Multiple co-morbidities



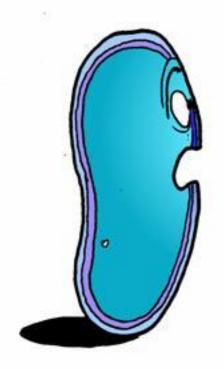
**ORAL CARE** 


- Within 48 hours of admission to hospital the oropharyngeal flora of critically ill patients changes from
  - → the usual gram + streptococci and dental pathogens to
  - → gram negative organisms including Pathogens that cause VAP and Aspiration Pneumonia

American Journal of Critical Care (2004)



IS IT BECAUSE I'M GRAM NEGATIVE?





Promits: 1/2 2006 PREVENTION

### Germs in the mouth

Comprehensive Oral care

## **Aspirated**

- Swallow screens
- Tube feeding protocols
- Head of bed elevated

#### **Weak Host**

- Mobilize
- Adequate nutrtion







| St. Joseph's Healthcare & Hamilton                     | MANUAL<br>DEPARTMENTAL      | Section<br>NURSING | Pages<br>6 | Number<br>033-0 |
|--|-----------------------------|--------------------|------------|-----------------|
| Subject:<br>Oral Care Protocol for Adult<br>aspiration | Date<br>June 3, 2014        |                    |            |                 |
| aspiration   | Cross Reference:<br>082-MED |                    |            |                 |
| Supersedes:<br>NEW                                     |                             |                    | Issuing A  | authority:      |

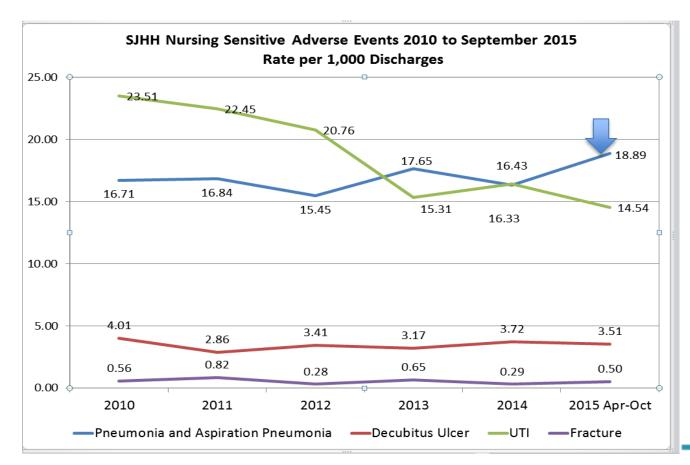
#### **Table of Contents**

- Purpose & Goals Description Definitions 1.0 2.0

| NIT:DAT  | E:                          | AUDITORS:                   |                             |                             |  |
|--|-----------------------------|-----------------------------|-----------------------------|-----------------------------|--|
|  | Patient ID:                 | Patient ID:                 | Patient ID:                 | Patient ID :                | Patient ID :   |
| Interview Nurse/HCP<br>s the nurse/HCP aware if patient is   | Υ 🗆                         | Υ 🗆                         | Υ 🗆                         | Y                           | Y 🗆  |
| at risk for aspiration?  | N 🗆                         | N 🗆                         | N 🗆                         | N 🗆                         | N 🗆  |
| Documentation Is the patient risk for aspiration documented in the Kardex (Patient Plan of Care)?  | N 🗆                         | N 🗆                         | N 🗆                         | N 🗆                         | N 🗆  |
| Bedside Observation Is the Equipment available?  | PLAK VAC  SAGE              | PLAK VAC  SAGE              | PLAK VAC                    | PLAK VAC  SAGE              | PLAK VAC   |
|  | Not available  |
| Patient Interview Was the oral care completed?   | Self □                      | Self                        | Self □                      | Self                        | Self 🗆   |
|  | HCP □                       | HCP □                       | HCP 🗆                       | HCP □                       | HCP □  |
|  | Not done 🗆   |
| Practice Is the oral care done as per protocol? escribed as per protocol ocumented as per protocol ocumented as per protocol oral protocol ocumented as per protocol ocumented | Described as per protocol Y Documented as per protocol Y Documented as per protocol Documented as per protocol Documented BID BID Documented BID |

re·new the promise

RESULTS TO DATE 11





- Stores report shows on-going demand for brushes
- Some issues with defining HAP(Coder and physicians)
- Documentation of oral care inconsistent
- Patients dependent for care are at highest risk



LESSONS LEARNED 13

## Further work is required

- Ensure that the protocols are being followed before expanding and adding new dimensions
- Need to engage other groups outside of the working group (coders, physicians etc.)
- Data needs to be widely available to all clinical areas
- Regular evaluation will always be required:

## Thank-you

Co-chairs for the Project
Dr Sandra Ireland
Stephen Fraser
& the

Healthcare Associated Pneumonia working Group



REFERENCES 15

• ATS (2005). Guidelines on the management of adults with HAP. Am J Resp Crit Care Med, 171, 388-416.

- CDC (2003). Guidelines for preventing HCA HAP.
- Drakulovic MB. et. al. (1999) Supine body position as a risk factor for nosocomial pneumonia in mechanically ventilated patients: a randomised trial. *Lancet*. 354:1851-1858
- El Sohl, et. Al. (2004). Colonization of dental plaques: a reservoir of respiratory pathogens for hospital-acquired pneumonia in institutionalized elders. *Chest*. 126(5), 1575-1582.
- Garrouste-Orgeas M. et al. (1997) Oropharangeal colonization. Am J Respir Crit Care Med ;156:1647-1655
- Gleeson K, et al. (1997) Microaspiration during sleep in healthy subjects. *Chest*. 111:1266-72.
- Grenny, J. et.al. (2013) Influencer: the power to change anything. Vital Smarts. McGraw Hill Publishing.
- Kollef, et. al. (2005). Epidemiology and outcomes of health-care-associated pneumonia: results from a large USS database of culture-positive pneumonia. CHEST. 128(6), 3854-3862.
- Langmore, S. et.al. (1998). Predictors of aspiration pneumonia: how important is dysphagia? *Dysphagia. 13,* 69-81.
- Overend, TJ, et al. (2001). The effect of incentive spirometry on postoperative pulmonary complications: a systematic review. *Chest*, 120(3): 971-8
- Quinn, B, et al. (2014). Basic nursing rare to prevent non-ventilator hospital associated pneumonia



QUESTIONS 16



